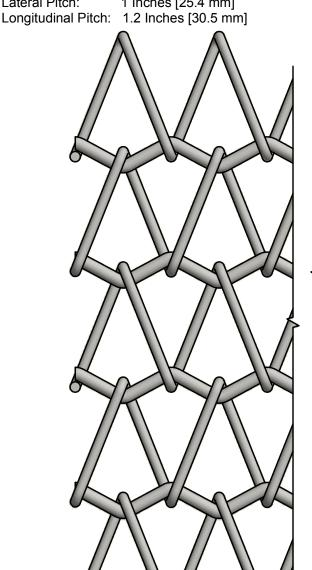
DWG NO. SH REV

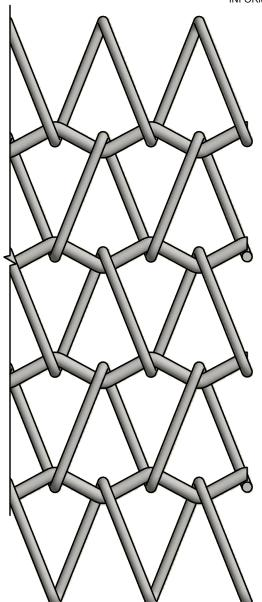
## **BELT SPECIFICATIONS**

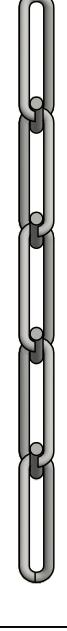
Crimp Wire Size: 0.135 Inches [3.43 mm]
Spiral Wire Size: 0.106 Inches [2.68 mm]
Lateral Pitch: 1 Inches [25.4 mm]

MATERIAL: PER ORDER BELT WIDTH: PER ORDER

THIS DRAWING CONTAINS CONFIDENTIAL INFORMATION AND TRADE SECRETS OF ASHWORTH BROS., INC. IT MAY NOT BE REPRODUCED IN WHOLE OR IN PART, OR USED FOR THE BENEFIT OF ANYONE OTHER THAN ASHWORTH BROS., INC. NO RIGHT IS GRANTED TO DISCLOSE OR USE ANY INFORMATION SHOWN ON THIS DRAWING.







DO NOT SCALE DRAWING

APPROVALS

DATE

ANGLES ± 1/2°

DRAWN

**NEC** 

3/15/18

UNLESS OTHERWISE SPECIFIED DIMENSIONS ARE IN <u>INCHES</u>.

DIMENSIONS ARE IN <u>INCHES</u>.
TOLERANCES:
.X = ± .03 FRACTION ± 1/16

 $.XX = \pm .015$  $.XXX = \pm .005$ 

.XXXX =  $\pm$  .0005 SURF FINISH 63  $\checkmark$ 

Ashworth.

Ashworth Bros., Inc. 450 ARMOUR DALE, WINCHESTER, VA 22601

TITLE

ILLUSTRATION
Woven Belt B12-10-1012

SIZE

B012-010-1012

REV.

CAD/FILE NAME BW Assy w Disclaimer.idw

SCALE NTS

CALC.WT N/A SHEET

OF